





PERFORMANCE SURF PACKAGE™

P.S.P.

Built from Malibu's patented innovations, the Performance Surf Package gives you the best surf wave on the market at an incredible value. Surf Gate® creates a clean wave without moving any weight around, Power Wedge® III tweaks the shape from mellow to steep and anywhere in between, and Surf Band™ gives you control of your wave while you ride. Put them together and you've got endless sets rolling down the lake just waiting for you to hop in the lineup, no paddling necessary.

STANDARD WAKE MAKERS

WAKE PLUS HULL

The foundation of your clean, perfectly shaped wake and wave; everything starts with this renowned running surface.

WAKE UPGRADES

AUTO-SET & POWER WEDGE® III

Malibu's patented reverse hydrofoil is most famous for creating 1,500 pounds of additional ballast for amazing wakes and waves, but it also works in reverse to automatically save gas with a faster plane times.

SURF BAND®

Let the driver focus on his job while the rider controls the Power Wedge position, speed, Surf Gate, and speaker volume all while surfing.

TRIPLE HARD TANK BALLAST SYSTEM

Any good wake or wave improves with some serious water weight. Each model has 800-1,200 pounds of ballast strategically placed under the deck for perfect balance. Just hit the buttons and it does its thing.


SURF GATE®

Just press a button and a perfectly formed wave will appear ready for you to shred it.

Other companies claim it's that simple and consistent, but only Surf Gate truly delivers.

PLUG 'N' PLAY BALLAST

Dial in your boat with up to 1,500 pounds of ballast in the rear storage lockers and up to 650 pounds in the bow. Just like the pros do it.





2020 MODEL LINE-UP

MODELS

The 2020 Axis family includes the traditional bow T-Series in 22 and 23.5 foot lengths and the A-Series featuring a roomy pickle-fork bow in 20, 22 and 24'.6" foot lengths. The T-Series has sleek lines and a forward helm that cuts through waves for a ride that's beyond comfortable. The pickle fork bow A-Series has a progressive look and carves out a ton of space up front for all your family and friends.

Each 2020 Axis features the patented Wake Plus Hull, customizable upholstery, the convenient quick-latch AW20 tower, bold new graphics throughout, a sleek new windshield with logo badging, ultra-bright underwater lights, Soft Grip flooring and more. Go to the next level with 2020 upgrades like the tower shock package for easy folding, a plush seat back for the Rear-Facing Sliding Skybox Seat[™], the Performance Surf Package, clamping swivel board racks, beefed-up sound packages and more.

*MAX BALLAST includes three hard tanks, Power Wedge III and approved Plug 'n Play bags (see dealer).



LENGTH: 20'/6.10m **BEAM:** 98"/2.49m DRAFT: 27"/0.69m CAPACITY: 11 people FUEL: 42 gal/159L **WEIGHT:** 3,500 lbs./1,588kg **HULL TYPE:** Wake Plus

TORQUE: 400-460ft-lbs.

MAX BALLAST: 3,810 lbs./ 1,728kgs.*

LENGTH: 21' 11" /6.6m BEAM: 102"/2.59m DRAFT: 27"/0.69m CAPACITY: 15 people FUEL: 48 gal/181.7L **WEIGHT:** 4,500 lbs./2,041kg **HULL TYPE:** Wake Plus TORQUE: 400-460ft-lbs.

MAX BALLAST: 4,115 lbs./1,867kgs.*

LENGTH: 24' 6"/7.44m BEAM: 102"/2.59m DRAFT: 32"/0.81m CAPACITY: 17 people FUEL: 76 gal/287.7L **WEIGHT:** 5,250 lbs./ 2,381kg **HULL TYPE:** Wake Plus

TORQUE: 400-606ft-lbs.

MAX BALLAST: 4,845 lbs./2,198kgs.*

ALL-NEW POWERED BY GM® MARINE

MALIBU MONSOON®

Continuing with the Axis mantra of providing exceptional value with next-generation performance, Malibu Monsoon Engines have now been brought in house. These state-of-the-art, direct-injection engines are manufactured in our dedicated 70,000-square-foot Tennessee plant, right next to the plant that is making your new Axis. We did it to create the best engines at the best value for you, our Axis family.

POWERFUL

The most foot pounds of torque per cubic inch of engine available today.

RELIABLE

The Monsoon line eliminates failure points to give you the most dependable inboard engine out there.

MAINTENANCE FRIENDLY

Completely restructured to put the most-often-serviced components where they are most accessible.

FUEL EFFICIENT

Direct injection technology allows for a more precise fuel burn, which equals more savings at the pump.

QUIET

The best thing you can do for your sound system is make a quieter engine, so we did.



5.3L DIRECT INJECTED
TORQUE - 400 FT-LBS @ 3800 rpm
POWER - 360 HP @ 5600 rpm
5 YEAR FULL FACTORY WARRANTY



MALIBU MONSOON M6Di

6.2L DIRECT INJECTED
TORQUE - 460 FT-LBS @ 3800 rpm
POWER - 430 HP @ 5600 rpm
5 YEAR FULL FACTORY WARRANTY



MALIBU MONSOON LT4™

MARINE ENGINE TECHNOLOGY

6.2L DIRECT INJECTED

TORQUE - 606 FT-LBS @ 3800 rpm

POWER - 607 HP @ 5600 rpm

5 YEAR FULL FACTORY WARRANTY



The only supercharged towboat engine with 4 Star Emissions



T22 \\ T23

T-SERIES

T stands for Traditional, but the only thing traditional about this series is the bow. The aggressive styling of this series will make every head turn on the water. Not to mention the performance. Designed for wakeboarding and wakesurfing, the T-Series never disappoints. Axis offers the T-Series in two perfect sizes: 22 or 23 feet.

1. Traditional Bow With Custom Vinyl Coloring | 2. Flip the Switch and Instantly Set Up Your Boat | 3. Plush Helm Seat, Ergonomic Throttle 4. Custom Speaker for Full Surround Sound

5. New Axis Soft Grip (Opt.) for an Even Better Lounge








Traditional bow style and Axis value in a 22-foot package with a custom crafted wake and wave that is the Axis T22. Whether you like a traditional bow for its stylish looks or its smooth ride through rough water, the T22 delivers. And if you're hardcore Axis from the beginning and wondering if the traditional bow affects the wake, you can rest assured the T22 has the same epic wake and wave our fans know and expect from Axis Wake Research.

FEATURES

- Wake Plus Hull
- Livorsi Electronic Throttle
- All-New AW20 Tower
- - Illuminating 3-in-1 Gauges - Plush Upholstery
 - All-New Soft Grip Flooring (opt) All-New Sepia Brown Interior
- Standard Monsoon M5Di Engine Fixed or Swivel Board Racks (opt) Rear-Facing Sliding Skybox Seat (opt)
 - PTM clamping board racks (opt)
 - All-New Steering Wheel Design









A20 \\ A22 \\ A24

A-SERIES

The Axis A-Series features three world-class pickle-fork bow boats. With options from 20 to 24 feet long, choose the perfect boat to bring your friends and family out on the water in a brand-new boat for under \$100k*. Let your jaw drop as you watch the wave that all A-Series boats create.

Extra Roomy, Plush Interior. | 2. Pickle-Fork Bow for More Seating
 All Wanted Amenities Just for You | 4. New Decals Throughout

5. Axis Dash- More Functions, Less Time















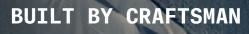


AXIS ATHLETES









DESIGNED FOR WATERSPORTS

Axis boats roll off the same production lines as Malibu Boats® so you're getting the same level of quality as the best-selling inboard boats in the world. The team at Axis Wake Research use V-drive propulsion because it's simply the best system for watersports. The propeller is tucked up under the hull for safety while swimming and surfing and it also keeps the draft shallow so depth is less of an issue.

- 1. Another essential watersports design element on an Axis boat are the gorilla fins. They keep the boat on a straight track providing the surfer or wakeboarder with a clean wake and wave.
- 2. The prop on an Axis boat is tucked underneath the boat and nearly three and a half feet back from the swim platform. Axis has also crafted the drivetrain to the specific engine and length boat. This means the prop will deliver the torque needed to propel from a dead stop to full riding speed in seconds.



OPTIONS & MORE OPTIONS

PACKAGES & OPTIONS


ENGINE	P20	<22	P22	ر ړ%	RZA
Malibu Monsoon M5Di	•	•	•	•	•
Malibu Monsoon M6Di	0	0	0	0	0
Malibu Monsoon LT4™	•	•	•	•	0
Salt Series Available	0	0	0	0	0
TOWER					
AW20 Colors: Black, Gray, or Graphite (black is standard)	0	0	0	0	0
Great Lakes Bimini	0	0	0	0	0
Commercial Sewing Bimini with Rope and Surfboard Storage	0	0	0	0	0
Commercial Sewing Bimini with Rope Storage	0	0	0	0	0
Great Lakes Bimini with Surf Board Storage	0	0	0	0	0
Fixed Board Racks	•	•	•	•	•
Spinner Board Racks	0	0	0	0	0
PTM Clamping Board Racks	0	0	0	0	0
PTM 140° Panoramic Mirror Tower	•	•	•	•	•
14" PTM Black Composite Mirror	•	•	•	•	•
PERFORMANCE					
Axis Surf Gate with Surf Band	0	0	0	0	0
Zero Off GPS Speed Control with compass	0	0	0	0	0
Plug 'n Play with Auto Vent	0	0	0	0	0
Plug 'n Play Ballast System	0	0	0	0	0
Power Wedge III	0	0	0	0	0
Auto-Set Wedge	0	0	0	0	0
Speed Prop	0	0	0	0	0
Standard Prop	•	•	•	•	•
High-Altitude/Torque Prop	0	0	0	0	0
Surf Pipe	0	0	0	0	0

SAFETY, COMFORT & CONVENIENCE	A20	<2 ²	A22	23°	224
Driver seat swivel	0	0	0	0	0
Removable Carpet	0	0	0	0	0
Soft Grip Flooring	0	0	0	0	0
Underwater LEDs	0	0	0	0	0
Battery Charger	0	0	0	0	0
Under-Seat LED Lights: red, white, or blue	0	0	0	0	0
Axis-branded Drop-In Igloo Cooler	0	0	0	0	0
Pull-Up Cleats	0	0	0	0	0
Flip-Up Bolster Seats	0	0	0	0	0
Chillax Cockpit Flip-Up Seat	0	0	0	0	0
Rear-Facing Leanbacks	0	0	0	0	0
Rear-Facing Sliding Skybox Seat	•	•	•	•	•
Non-Skid Deck Track	0	0	0	0	0
Plastic Cup Holders	•	•	•	•	•
Stainless-Steel Cup Holders	0	0	0	0	0
2-Outlet Heater	0	0	0	0	0
3-Outlet Heater	0	0	0	0	0
5-Outlet Heater	•	•	•	•	0
Docking Lights	0	0	0	0	0
Depth-Finder	0	0	0	0	0
Dual Battery Switch Option	0	0	0	0	0
Ski Pylon	0	0	0	0	0
Second Gorilla Fin	0	0	0	0	0
Cell Phone Holder	0	0	0	0	0
Swivel Driver's Seat	0	0	0	0	0

U	•	
PT	0	



Make each step aboard as comfortable as it is stylish. Available in a variety of coordinating colors, Soft Grip flooring is custom designed and produced by Axis to ensure an exact fit and match.



2. Graphite 3. Black (Only for Deck Track)

COLOR OPTIONS



6. Indy Red 9. Sunny Summer Yellow 13. Vapor Blue



1. Machine Silver 2. Gunmetal Graphite 6. Hot Orange 3. Tuscan Gold 4. Ebony

5. Indy Red 7. Axis Green

8. Sunny Summer Yellow 12. Vapor Blue

9. Cherry Wine 13. Azure Blue 10. Zephyr Blue 14. Purple 11. Dark Blue 15. Pink Diamond