



LIFE WITHOUT LIMITS

THE MOST VERSATILE BOATS ON THE WATER

Designed to meet the demands of your action packed lifestyle, Malibu Boats offers the highest performance in watersports technology. It has never been easier to wakeboard, ski, and wakesurf behind your Malibu boat. Equipped with SURF GATE®, Malibu® continues to enhance your experience and offer you a LIFE WITHOUT LIMITS on the water!











IT'S THE IMPRESSIVE AND ATTENTION-GRABBING ILLUSION **G3 TOWER THAT GIVES MALIBU THEIR SIGNATURE** AGGRESSIVE, MODERN LOOK. MALIBU IS THE ONLY BOAT COMPANY THAT MANUFACTURES THEIR OWN TOWERS IN-HOUSE. THIS ALLOWS FOR TIGHTER QUALITY CONTROL AND COST SAVINGS, BOTH OF WHICH GET PASSED ON TO THE CUSTOMER. EVERY TOWER IS CUSTOMIZABLE WITH SPEAKERS, LIGHTS AND ADDITIONAL RACKS. ADD A G3 OVERSIZED BIMINI OR A Z5 CARGO RACK FOR GREATER SUN PROTECTION. THE G3 TOWER CAN BE EASILY FOLDED DOWN BY ONE PERSON WITH ITS WEIGHTLESS, GAS SPRING-ASSISTED DESIGN, MAKING IT EASY TO STORE.

[1] G3 ALPHA LIGHT: MALIBU ALPHA LIGHTS SHARE THE ALPHA ACCESSORY LOOK LOADED WITH A 55-WATT HALOGEN LIGHT. AVAILABLE IN SETS OF 4 ON THE G3 TOWER.

[2] Z5 CARGO RACK:
THE PATENTED Z5 CARGO RACK GIVES YOU MORE ROOM IN THE BOAT BY GETTING EQUIPMENT UP AND OUT OF THE WAY. THAT MEANS THERE IS ROOM FOR MORE FRIENDS TO RIDE COMFORTABLY.

THIS REAR-VIEW RIDER CAMERA SYSTEM WORKS WITH MALIBU'S SWIVEL-HEAD G3 TOWER PYLON TO FOLLOW THE ATHLETE IN TOW AND ADJUSTS TO YOUR WATER SPORT OF CHOICE. FOOTAGE IS VIEWABLE LIVE OR RECORDED THROUGH THE MALIVIEW DASH SYSTEM.

[4] G3 ALPHA II TOWER SPEAKERS:

DESIGNED FOR A CUSTOM LOOK AND SUPERIOR SOUND. LOAD YOUR G3 TOWER WITH AS MANY AS

[5] OPTIONAL TOWER KNOBS:
MAKE THE ILLUSION G3 "WEIGHTLESS" TOWER COLLAPSE EVEN FASTER AND EASIER.

[6]] G3 PTM CLAMPING SPINNER BOARD RACKS: BUILT TO ACCEPT WAKE AND SURFBOARDS, THESE

RACKS SWIVEL FOR EASY ACCESS, CLAMP TO SECURE BOARDS AND QUICKLY SLIDE OFF THEIR TOWER

[7] G3 TOWER MIRROR:
OPTIONAL PTMEDGE VR140 REARVIEW MIRROR HAS HIGH-DEFINITION, PRESCRIPTION-GRADE OPTICS AND FEATURES A 140-DEGREE FIELD OF VIEW WITHIN AN ALUMINUM BILLET HOUSING.

[8] G3 MALIBU SKI RACK:
ACCOMMODATES TWO SLALOM SKIS WITH EASY-ACCESS BUNGEED FORKS TO FREE UP STORAGE AREAS ONBOARD. PORT/STARBOARD OR BOTH AVAILABLE.

WITH ALPHA STYLE ENCLOSURES, OPTIONAL 6X9 WET SOUNDS TOWER SPEAKERS BENEFIT FROM A CONE WOOFER WITH POLYURETHANE SURROUND FOR PHENOMENAL SOUND.



COMMAND CENTER

EVERY MALIBU DRIVER'S COCKPIT IS DESIGNED TO ENSURE THAT BEING BEHIND THE WHEEL IS AS MUCH FUN AS BEING BEHIND THE BOAT. MALIVIEW AND MALIBU TOUCH COMMAND (MTC) FURTHER ENHANCE THE DRIVER'S EXPERIENCE BY PROVIDING SIMPLE AND QUICK CONTROL OF ALL SYSTEMS INCLUDING THE POWER WEDGE, SURF GATE, BALLAST, RIDER PRESETS, MUSIC, LIGHTING, AND NAVIGATION. THIS SOPHISTICATED SYSTEM MAKES EACH MALIBU VERSATILE ENOUGH FOR BEGINNER WAKE, SURF OR SKI LESSONS, COMPETITION-FUELED AFTERNOONS OR RELAXING DAYS SPENT CRUISING YOUR LOCAL WATERWAYS.

CUSTOMERS CAN ALSO OPT FOR THE MOBILE DEVICE GATEWAY TO CONTROL AUDIO AND RIDER PRESETS THROUGH THE PERFECT-PULL APP ON THEIR SMARTPHONE.



ROCKFORD FOSGATE STEREO SYSTEM

SEAMLESSLY INTEGRATED INTO THE DASH, THIS HEFTY SOUND SYSTEM GETS THINGS MOVING. COMPLETE WITH AM/FM STEREO, IPOD PLAYBACK, MPEG VIDEO COMPATIBILITY, MP3 COMPATIBILITY, AND SIRIUS READY. SYNC YOUR SMARTPHONE AND CONTROL YOUR MEDIA VIA BLUETOOTH, AND IT'S LIKE HAVING AN IN-HOME AUDIO SYSTEM ON THE WATER.







MTC: MALIBU TOUCH COMMAND ALLOWS THE DRIVER TO CONTROL MLS BALLAST, POWER WEDGE, SURF GATE, LIGHTS AND MORE WITH INTUITIVE TOUCHSCREEN CONTROLS.







MALIVIEW: THE MALIVIEW SCREEN GIVES YOU LIGHTNING-QUICK ACCESS TO CUSTOMIZABLE RIDER PRESETS, MEDIA CONTROLS, AND A VARIETY OF RICH GAUGE DISPLAYS.



15



MALIBU UTILIZES THE INDUSTRY'S TOP MARINIZED ENGINES OPTIMIZED FOR USE ON THE WATER. TALK WITH YOUR DEALER ABOUT WHAT YOU PLAN TO DO ON THE WATER, AND LET THE RIGHT ENGINE AND PRECISION MACHINED PROPELLER DO ALL THE WORK.

FIBECS

FIBERGLASS ENGINE CHASSIS SYSTEM

LESS NOISE, LESS VIBRATION, A STRONGER HULL AND A SMOOTHER RIDE.
FIBECS IS THE BACKBONE OF EACH MALIBU HULL. THIS PATENTED SYSTEM
ALLOWS FOR THE ENGINE TO BE THROUGH BOLTED TO THE FIBECS SPAR
THAT LEADS TO A QUIET, VIBRATION-FREE RIDE WHILE ALLOWING ACTIVE
AIR INDUCTION FOR BETTER DURABILITY AND PERFORMANCE.

MOTOR SPECS

Monsoon™ 330HP	5.7L CAT
Monsoon™ 350HP	5.7L CAT
Monsoon™ 410HP	409/L96 6.0L CAT
Monsoon™ 450HP	LS3 6.2L CAT
Monsoon™ 555HP	572/LSA 6.2L Non CAT (supercharged)



18

CONSTRUCTION THE MALIBU WAY

SINCE MALIBU'S INCEPTION, WE'VE ALWAYS BELIEVED IN BUILDING THE BEST BOATS IN THE WORLD. WE HAVE ACHIEVED THIS THROUGH BUILDING BOATS THE RIGHT WAY WITH ATTENTION TO DETAIL AND ENGINEERING. QUALITY, PERFORMANCE AND INNOVATION ARE THE PILLARS ON WHICH EVERY MALIBU IS BUILT. THE CRAFTSMANSHIP AND CARE PUT INTO EACH MALIBU BOAT HAS RESULTED IN 19 "BOAT OF THE YEAR" AWARDS AND 31 PRODUCT EXCELLENCE AWARDS. EACH BOAT IS MADE TO ORDER AND CUSTOM-DESIGNED FOR EVERY CUSTOMER.

INTERIORS

HAND-WRAPPED DASHES, PREMIUM TEFLON THREADS THAT RESIST OILS AND LOTIONS, THICKER FOAM AND VINYL FOR LAVISH SEATING IS WHAT SETS MALIBU APART FROM THE REST.

BEST HANDLING BOATS IN THE INDUSTRY

EVERY MALIBU COMES STANDARD WITH GORILLA FINS THAT ARE 40 PERCENT LARGER THAN INDUSTRY STANDARD FOR BETTER HANDLING AND TRACKING. RACK AND PINION STEERING FOR ONE-FINGER CONTROL, AN OVERSIZED ADJUSTABLE RUDDER, AND ZF AND LIVORSI SHIFTERS FOR A SHORTER AND SMOOTHER THROTTLE. ALL OF THIS IN ADDITION TO HULLS DESIGNED TO CUT THROUGH THE WATER ARE WHAT MAKE A MALIBU THE BEST HANDLING BOAT ON THE WATER.

THE VESATILE BEASSINERWATER

WAKESETTER —SERIES

WAKEBOARD, WAKESURF, AND SKI WITH STYLE AND, MORE IMPORTANTLY, IN STYLE.

Malibu's WAKESETTER series isn't the industry's best-selling line of boats simply because of head-turning good looks. All WAKESETTERS are fully customizable and able to suit the needs of everyone onboard. Why settle for a one-dimensional existence, when you can live a Life Without Limits behind a Malibu boat?

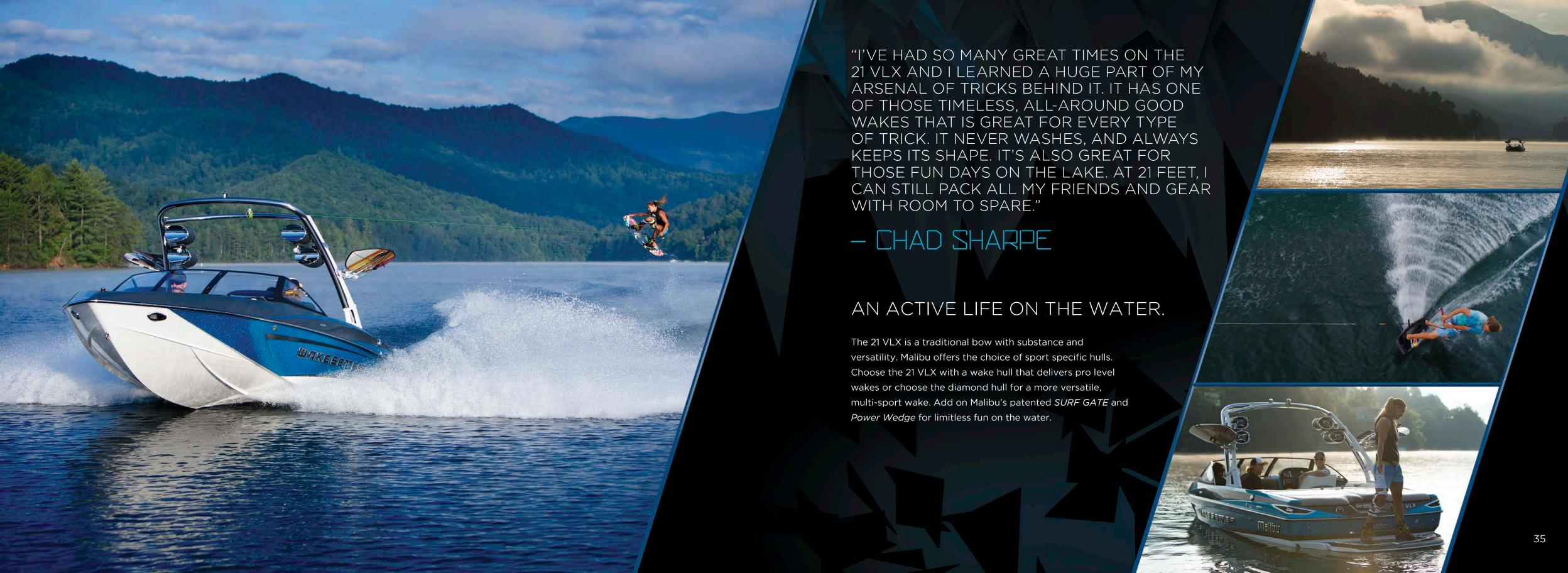



















The All-new *WAKESETTER* 23 LSV isn't only about looks, this all-new boat starts with an innovative hull design that will boost your wakeboarding and wakesurfing experience, while the running surface remains unchanged. A longtime favorite for many of our team riders, the 23 has a pedigree of having a perfect wake out of the box. With a 15 person capacity, nobody gets left at the dock for a day out in this boat. "Malibu has raised the bar. Again."

"THIS BOAT IS SICK. I'M SO PSYCHED ON ALL THE NEW FEATURES. IT'S GOT A PERFECTLY SHAPED WAKE AND THE NEW DASHBOARD LAYOUT MAKES IT EASY TO CONTROL ALL THE BOAT'S FUNCTIONS. THE 23 LSV HAS AN INCREDIBLE SURF GATE WAVE AND TRANSFERS HAVE NEVER BEEN EASIER. THERE'S A REASON WHY THIS BOAT HAS BEEN THE BEST-SELLING MALIBU FOR YEARS AND I'M PUMPED TO HAVE AN ALL-NEW 23 LSV AT MY DOCK."







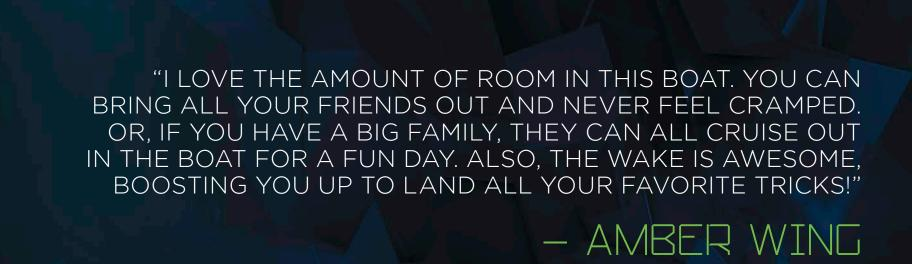




NO NEED TO LIMIT THE PARTY.

SETTER

Just because you need lots of room, convenience and seating for a crew of 17 doesn't mean you should have to sacrifice anything. Superior handling allows the 247 LSV to leap to life at the touch of the throttle. Freedom is at your fingertips with Malibu's MaliView and Malibu Touch Command systems. Fill the hard tank ballast and set the *Power Wedge* to create long, clean wakes or engage *SURF GATE* to instantly create an incredible surf wave.









































FOR 2014, MALIBU'S SALT RESISTANCE PERFORMANCE PACKAGE OFFERS THE GREATEST PROTECTION AVAILABLE TO KEEP YOUR MALIBU PERFORMING ON ANY BODY OF WATER YOU CHOOSE. STAINLESS STEEL AND CORROSION-RESISTANT UPGRADES ADD EXTRA DURABILITY TO AN ALREADY FLAWLESS DESIGN. WITH A CHOICE OF SALT SERIES ENGINES (NOT AVAILABLE ON LSA), HYDRAULIC STEERING, A FRESH WATER FLUSH KIT AND MORE, IT'S READY FOR ANY COASTAL ENVIRONMENT. SIMPLY, THE BEST SALT WATER PACKAGE FOR SPORTS BOATS!

PACKAGE INCLUDES:

- -HYDRAULIC STEERING
- -FRESH WATER FLUSH KIT
- -SEA STRAINER
- -STAINLESS STEEL GAS SHOCKS
- -ANODIZED SEAT BASE SLIDE ASSEMBLY
- -PIZZA TRAY DRAINS TO BILGE
- -ANODIZED OR STAINLESS SKI PYLON
- -MARLON TRANSOM DRAIN
- -GROUNDING & BONDING OF ALL COMPONENTS BELOW WATER LINE
- -SACRIFICIAL ANODES
- -CRC & SILICONE SEALANT ON ALL APPROPRIATE COMPONENTS IN BOAT
- -UPGRADED HARNESSES AND FASTENERS
 TO INCREASE CORROSION RESISTANCE
- -SALT SERIES BADGING
- -DRIPLESS SHAFT SEAL
- -ANODIZED BOARD RACKS OPTIONAL
- -SR-8 TOWER SPEAKERS OPTIONAL
- -IGNITE TOWER LIGHTS OPTIONAL
- -WASH DOWN TANK OPTIONAL











EVENTS



RED BULL WAKE OPEN

Known as the biggest contest in wakeboarding, this three-category event blew minds in its second year in Tampa, Florida, also airing live on NBC. The *WAKESETTER* 22 MXZ towed the boat event once again, to the pleasure of all the top pro riders in the world. Red Bull doesn't mess around, and there's a reason why they stuck with Malibu for year number two of the Red Bull Wake Open.



With a mission to educate and give direction to riders of all ages, the Malibu WWA Rider Experience is a series of amateur events across the nation and was a huge success in 2013. Riders participate in a three-day event that consists of Freeride Friday, Judges Experience, Regional Championship Contest and SURF GATE wakesurf demos.

Malibu Pro Team riders are on hand at each stop to interact and help riders progress on and off the water. Check out wwariderexperience.com for more.

MUKE BELLER



MALIBU OPEN:

Each summer the world's best waterskiers come to Veterans Park in Milwaukee for an unforgettable weekend of competition. Spectators get to watch competitors from over 33 countries exceed speeds of 70 miles per hour and jump distances over 200 feet on the water behind the *RESPONSE* TXi. The Malibu Open is where the *RESPONSE* TXi was unveiled in 2011 and continues to impress athletes and spectators alike, pulling high cuts year after year. 2013 saw Malibu team skier Regina Jaquess defend her title of Women's Slalom Champion with a tournament best of 1 at 41 off.







[01] Rockford Fosgate® M2 12" Subwoofer: Designed for free air/infinite baffle applications. UV and moisture resistant.

[05]

[02] Optional Aggressive Wakesetter Graphic: Gives your Malibu the custom look of a wrap with edgy artwork that extends above the rubrail and across a large portion of the hull. Available on all Wakesetters.

[03] STE Exhaust Tips:

STE Exhaust Tips are built with specially designed baffles to reduce engine noise without any degradation in performance.

[04] Snap Out Carpet:

Choose the versatility of our Wet Tek fiberglass floor with removable carpet or optional Aqua Fusion mat or Deckadance mat. Deckadance (pictured) offers less water and heat retention as well as superior durability in saltwater environments.

[05] Swimstep Lights:

Optional bright white lights can be mounted on the transom beneath the swimstep. Each of the two lights contain 9 LEDs rated at 1600 lumens.

[06] Docking Lights:

Optional docking lights feature 18 bright white LEDs to emit an "X" shaped beam of light. Expands the visible area and consumes much less power than a traditional halogen light.

[07] Ladder:

Malibu's retractable swimstep ladder is a family- friendly option that makes the trip from the water to the swimstep effortless and safe.

[08] Pop Out Hot Water Shower

Easy access for a pre or post ride rinse down with full temperature adjustability.

[09] Mobile Device Gateway:

The Mobile Device Gateway connects the boat's dash to your mobile device via Bluetooth. Allows for the streaming of music and uploading of rider presets thru the free Perfect-Pull app.

[10] Rear MUX Switches:

Passengers can control interior lighting, stereo, rider presets and more from the backseat. Available in most Wakesetters.

[11] Malibu-Rockford Fosgate Sound System:

Exclusive to Malibu Boats, this "Black Box" system includes a 4-gig pocket drive. This system also offers 45x4 watts of power, an AM/ FM tuner, a touchscreen-style display, iPod/iPhone control, an MP3 auxiliary input and Sirius compatibility.

ENGINES	RESP	RLX	RTXI	21RIDE	23RIDE	20VTX	20 MXZ	21VLX	22MXZ	23LSV	24MXZ	247LSV
Monsoon 330HP 5.7L CAT	opt	opt	opt	std	std	n/a	n/a	n/a	n/a	n/a	n/a	n/a
Monsoon 350HP 5.7L CAT	std	std	std	opt	opt	std	std	std	std	std	n/a	n/a
Monsoon 410HP 409/L96 6.0L CAT	opt	opt	opt	opt	opt	opt	opt	opt	opt	opt		
Monsoon 450HP LS3 6.2L CAT Closed Cooling	n/a	n/a	n/a	opt	opt	opt	opt	opt	opt	opt	opt	opt
Monsoon 555HP 572/LSA 6.2L Non CAT (n/a CA Dealers)	n/a	n/a	n/a	n/a	n/a	n/a	n/a	opt	opt	opt	opt	opt
ENGINE OPTIONS	RESP	RLX	RTXI	21RIDE	23RIDE	20VTX	20 MXZ	21VLX	22MXZ	23LSV	24MXZ	247LSV
Chrome Pkg - Monsoon 410HP 409/L96 6.0L CAT	n/a	n/a	opt	n/a	n/a	opt	opt	opt	opt	opt	opt	opt
Closed Cooling (n/a for LSA motor)	opt	opt	opt	opt	opt	opt	opt	opt	opt	opt	opt	opt
Exhaust - Stainless (n/a with LSA motor)	opt	opt	opt	opt	opt	opt	opt	opt	opt	opt	opt	opt
Exhaust - STE (Silent Tip Exhaust)	opt	opt	opt	opt	opt	opt	opt	opt	opt	opt	opt	opt
Flush Kit - Transom Install	opt	opt	opt	opt	opt	opt	opt	opt	opt	opt	opt	opt
Mufflers - Dual (In-line Baffle)	std	std	std	n/a	n/a	n/a	n/a	n/a	n/a	n/a	n/a	n/a
Mufflers - Silent Rider	opt	opt	opt	std	std	std	std	std	std	std	std	std
Prop - High Altitude (V-Drive 14.5 x 14.25)	n/a	n/a	n/a	opt	opt	opt	opt	opt	opt	opt	opt	opt
Prop - Torque (V-Drive 15 x 12)	n/a	n/a	n/a	opt	opt	opt	opt	opt	opt	opt	opt	opt
Salt Water Pkg (n/a for LSA motor)	opt	opt	opt	opt	opt	opt	opt	opt	opt	opt	opt	opt
Shaft Seal - Water Cooled	std	std	std	std	std	std	std	std	std	std	std	std
		16. 1			MAN					200		
STEREO OPTIONS	RESP	RLX	RTXI	21RIDE	23RIDE	20VTX	20 MXZ	21VLX	22MXZ	23LSV	24MXZ	247LSV
Satellite Radio - Sirius	opt	opt	opt	opt	opt	opt	opt	opt	opt	opt	opt	opt
Rockford Fosgate Stereo/Stereo Remote/RF Speakers Based on Model	opt	opt	opt	opt	opt	opt	opt	opt	opt	opt	opt	opt
Transom Stereo Remote Control	n/a	n/a	opt	opt	opt	opt	opt	opt	opt	opt	opt	opt
12" Rockford Subwoofer (w/amp)	opt	opt	opt	opt	opt	opt	opt	opt	opt	opt	opt	opt
Rear Lounge Switch (MUX)	n/a	n/a	n/a	n/a	n/a	n/a	n/a	opt	opt	opt	opt	opt
DASH OPTIONS	RESP	RLX	RTXI	21RIDE	23RIDE	20VTX	20 MXZ	21VLX	22MXZ	23LSV	24MXZ	247LSV
Depth Finder Module	opt	opt	opt	opt	opt	std	std	std	std	std	std	std
Malibu Touch Command (MTC, w/Keyless Start)	n/a	n/a	std	n/a	n/a	std	std	std	std	std	std	std
MaliView 6.5" Dash Display System with Depth Finder	n/a	n/a	opt	n/a	n/a	std	std	std	std	std	std	std
Mobil Device Gateway	n/a	n/a	opt	n/a	n/a	opt	opt	opt	opt	opt	opt	opt
Steering Wheel - Gussi Italia	n/a	n/a	n/a	n/a	n/a	std	n/a	n/a	n/a	std	n/a	n/a
Steering Wheel - Isotta Single-Spoke	n/a	n/a	std	n/a	n/a	n/a	std	std	std	n/a	std	std
CRUISE CONTROL OPTIONS	RESP	RLX	RTXI	21RIDE	23RIDE	20VTX	20 MXZ	21VLX	22MXZ	23LSV	24MXZ	247LSV
GPS Speed Control/Navigation-Chart Plotting	n/a	n/a	n/a	opt	opt	opt	opt	opt	opt	opt	opt	opt
Speed Control Precision Pro	std	std	std	std	std	std	std	std	std	std	std	std
Zero Off Pro System	opt	opt	opt	n/a	n/a	n/a	n/a	n/a	n/a	n/a	n/a	n/a
TOWER	RESP	RLX	RTXI	21RIDE	23RIDE	20VTX	20 MXZ	21VLX	22MXZ	23LSV	24MXZ	247LSV
Illusion G3 - Tower (with Pair Titan Spinner Comb-fork Racks)	n/a	n/a	opt	std	std	std	std	std	std	std	std	std
Color - Tower Upgrade (G3, White, Regal, Dark Blue, Charcoal)	n/a	n/a	opt	opt	opt	opt		opt	opt	opt	opt	opt
XTP - Tower (Xtreme Tower)	n/a	n/a	opt	n/a	n/a	n/a	opt n/a	n/a	n/a	n/a	n/a	n/a
Bimini - Commercial Sewing for Illusion G3 (Hinged)	n/a	n/a	opt	opt	opt	opt	opt	opt	opt	opt	opt	opt
Bimini - Great Lakes for Illusion G3	n/a	n/a	opt	opt	opt	opt	opt	opt	opt	opt	opt	opt
Camera - HD Flo-cam System (G3)	n/a	n/a	opt	opt	opt	opt	opt	opt	opt	opt	opt	opt
Knobs (Pair, G3)	n/a	n/a	opt	opt	opt	opt	opt	opt	opt	opt	opt	opt
Lights - 4 Alpha Lamps (G3, White, Regal, Dark Blue, Charcoal)		n/a	opt	opt	opt	opt		opt	opt	opt		opt
Mirror - Cipa 3 Lens (G3, White, Regal, Dark Blue, Charcoal)	n/a n/a	n/a	opt	opt	opt	opt	opt opt	opt	opt		opt opt	opt
Mirror - PTM Panoramic 140-degree Billet (G3, White, Regal, Dark Blue, Charcoal)	n/a	n/a				opt		opt		opt	opt	
Name Plate (G3)	n/a	n/a	opt	opt	opt	opt	opt	opt	opt	opt	opt	opt opt
Rack - PTM Clamping Spinner Slide Off	., -	n/a								- 10.0		
Rack - PTM Clamping Spinner Silde Off Rack - Spinner G3 Combo Slide Off (G3, by side or Pair)	n/a n/a	n/a	opt opt	opt	opt	opt	opt	opt opt	opt	opt	opt	opt
Rack - Fixed G3 Combo Slide Off (G3, by side or Pair)		n/a n/a		opt	opt	opt	opt		opt	opt	opt	opt
Rack - Fixed G3 Combo Slide Off (G3, by side or Pair) Rack - Slide-off Waterski (G3, by side or Pair)	n/a		opt	opt	opt	opt	opt	opt	opt	opt	opt	opt
Rack - Silde-off Waterski (G3, by side of Pair) Speakers - Alpha II 6x9 (2 Pair, G3, White, Regal, Dark Blue, Charcoal)	n/a	n/a	opt	opt	opt	opt	opt	opt	opt	opt	opt	opt
	n/a	n/a	opt	opt	opt	opt	opt	opt	opt	opt	opt	opt
Speakers - Alpha II Wet Sounds 6 x 9 (2 Pair, G3, White, Regal, Dark Blue, Charcoal) Speakers - Salt Resistant 8" Bullets Stainless Steel (2 Pair, G3, White, Regal, Dark Blue, Charco	n/a	n/a	opt	opt	opt	opt	opt	opt	opt	opt	opt	opt
		n/a	opt	opt	opt	opt	opt	opt	opt	opt	opt	opt
Amplifier Tower Spkrs - Rockford 2-Channel 400w (n/a w/Wet Sounds Horns)	n/a	n/a	opt	opt	opt	opt	opt	opt	opt	opt	opt	opt
Amplifier Tower Spkrs - Rockford 2-Channel 500w (Req w/Wet Sounds Horns)	n/a	n/a	opt	opt	opt	opt	opt	opt	opt	opt	opt	opt

Wakesetter Hull Graphics	n/a	n/a	n/a	n/a	n/a	std	std	std	std	std	std	std	
Ride Hull Graphics	n/a	n/a	n/a	std	std	n/a	n/a	n/a	n/a	n/a	n/a	n/a	
Aggressive Ride Graphics	n/a	n/a	n/a	opt	opt	n/a	n/a	n/a	n/a	n/a	n/a	n/a	
Aggressive Wakesetter Graphic	n/a	n/a	n/a	n/a	n/a	opt	opt	opt	opt	opt	opt	opt	
Canadian Edition Pkg	n/a	n/a	n/a	n/a	n/a	n/a	n/a	opt	n/a	n/a	n/a	n/a	
TRAILER	RESP	RLX	RTXI	21RIDE	23RIDE	20VTX	20 MXZ	21VLX	22MXZ	23LSV	24MXZ	247LSV	
SingleAxle - Boatmate (With Brakes)	opt	opt	opt	n/a	n/a	opt	n/a	n/a	n/a	n/a	n/a	n/a	
TandemAxle - Boatmate (Brakes on 2 Axles)	opt	opt	opt	opt	opt	opt	opt	opt	opt	opt	opt	opt	
TriAxle - Boatmate (Brakes on 3 Axles)	n/a	n/a	n/a	n/a	n/a	n/a	n/a	n/a	opt	opt	opt	opt	
CARPET, STORAGE AND CANVAS OPTIONS	RESP	RLX	RTXI	21RIDE	23RIDE	20VTX	20 MXZ	21VLX	22MXZ	23LSV	24MXZ	247LSV	
Aquamat Fusion Snap-Out Insert (Only Wakesetters With Fiberglass Floor)	n/a	n/a	n/a	n/a	n/a	opt	opt	opt	opt	opt	opt	opt	
Deckadance Mat	n/a	n/a	n/a	opt	opt	opt	opt	opt	opt	opt	opt	opt	
Carpetmat Insert W/M-Shield Inlay (Not For Use With Fiberglass Floor)	n/a	n/a	n/a	opt	opt	n/a	n/a	n/a	n/a	n/a	n/a	n/a	
Snap-Out Carpet Insert With "Ws" (Only Wakesetters With Fiberglass Floor)	n/a	n/a	n/a	n/a	n/a	opt	opt	opt	opt	opt	opt	opt	
ADDITIONAL OPTIONS	RESP	RLX	RTXI	21RIDE	23RIDE	20VTX	20 MXZ	21VLX	22MXZ	23LSV	24MXZ	247LSV	
Ballast HI FLO - Bow Malibu Launch System	n/a	n/a	n/a	n/a	n/a	opt	opt	opt	opt	opt	opt	opt	
Ballast HI FLO - Midship Malibu Launch System	n/a	n/a	n/a	opt	opt	std	std	std	std	std	std	std	
Ballast HI FLO - Rear Malibu Launch System	n/a	n/a	n/a	std	std	std	std	std	std	std	std	std	
Ballast HI FLO - Rear Plug N Play Plumbing	n/a	n/a	n/a	opt	opt	opt	opt	opt	opt	opt	opt	opt	
Floor - Wet Tek Fiberglass with snap-out Carpet (Wakesetters Only)	n/a	n/a	n/a	n/a		opt		opt		opt		opt	
Heater - 2 Outlet or 3 Outlet	opt	opt	opt	opt	opt	opt	opt	opt	opt	opt	opt	opt	
Hull Diamond	std	std	std	n/a	n/a	std	n/a	opt	n/a	opt	n/a	n/a	
Ladder - Undermount Swimstep	opt	opt	opt	opt	opt	opt	opt	opt	opt	opt	opt	opt	
Light - Pop-up Bow	opt	opt	opt	opt	opt	opt	n/a	opt	n/a	opt	n/a	opt	
Lights - Docking (Pair, Stainless, 6 LEDs Each)	n/a	n/a	n/a	opt	opt	opt	opt	opt	opt	opt	opt	opt	
Lights - Transom Underwater (Pair, 9 LEDs Each)	opt	opt	opt	opt	opt	opt	opt	opt	opt	opt	opt	opt	
Mirror & W/S Mount - PTM Panoramic 140-degree Billet	opt	opt	opt	opt	opt	opt	opt	opt	opt	opt	opt	opt	
Nonskid - Deck Trac (Complete Deck Kit)	n/a	n/a	n/a	n/a	n/a	opt	opt	opt	opt	opt	opt	opt	
Pull Up Cleats - Two Pair	opt	opt	opt	opt	opt	opt	opt	opt	opt	opt	opt	opt	
Pull Up Cleats Forward Pair for MXZ (For Tying Anchor Line)	n/a	n/a	n/a	n/a	n/a	n/a	opt	n/a	opt	n/a	opt	n/a	
Pylon - Optional Center Pylon (VTX Cut Diamond Hull Only)	n/a	n/a	n/a	n/a	n/a	opt	n/a	n/a	n/a	n/a	n/a	n/a	
Pylon - Stainless	n/a	n/a	n/a	opt	opt	n/a	opt	opt	opt	n/a	opt	opt	
Seat Bolster - Flip Up (Driver's)	opt	opt	std	opt	opt	std	std	std	std	std	std	std	
Seat Heater - Driver's	opt	opt	opt	opt	opt	opt	opt	opt	opt	opt	opt	opt	
Shower - Hot Water	opt	opt	opt	opt	opt	opt	opt	opt	opt	opt	opt	opt	
Sound Suppression - MSST	opt	opt	opt	opt	opt	std	std	std	std	std	std	std	
Sun Deck - Rear Walk-over	n/a	n/a	n/a	n/a	n/a	opt	n/a	opt	n/a	n/a	n/a	n/a	
SURF GATE System	n/a	n/a	n/a	n/a	n/a	opt	opt	opt	opt	opt	opt	opt	
Swim Platform - Fiberglass	std	std	std	std	std	std	std	std	std	std	std	std	
Wash Down Kit	n/a	n/a	n/a	opt	opt	opt	opt	opt	opt	opt	opt	opt	
Manual Polished Wedge	opt	opt	opt	opt	opt	opt	opt	opt	opt	opt	opt	opt	
Power Wedge	opt	opt	opt	opt	opt	opt	opt	opt	opt	opt	opt	opt	

RESP RLX RTXI 21RIDE 23RIDE 20VTX 20 MXZ 21VLX 22MXZ 23LSV 24MXZ 247LSV opt opt opt opt opt opt

RESP RLX RTXI 21RIDE 23RIDE 20VTX 20 MXZ 21VLX 22MXZ 23LSV 24MXZ 247LSV

94

BOAT COVER Boat Cover (Gray)

GRAPHICS

COLOR OPTIONS

Malibu's Build A Boat feature allows you to customize the gel coat and vinyl color options to reflect your personal style. Build yours today at malibuboats.com

METALLICS

CRYSTAL RED DARK BLUE METALLIC MACHINE SILVER CHARCOAL METALLIC METALLIC METALLIC STRATOSPHERE BLUE HOT ORANGE MALIBU GREEN METALLIC METALLIC METALLIC

SOLIDS

LIGHT GRAPHITE YELLOW HOT ORANGE WHITE CHARCOAL

REUBEN DRIFTWOOD REGAL VAPOR BLUE PLATINUM

MOONBEAM

EXTREME GREEN

DARK BLUE

EBONY

MIDNIGHT BLUE



Turn heads at the boat ramp with custom metallic paint, matching your boat's color scheme. Two-tone trailer with metallic steps and fenders, optional on every model.



